

Cohort Type- Transfers	Cohort Year	Total Student Head Count [¶]	Continued to 2 nd Year (%)		Continued to 4th Year (%)		Graduated in 2 Years or less (%)	Graduated in 3 Years or less (%)	Graduated in 4 Years or less (%)	Graduated in 5 Years or less (%)
Total	2008	270	81.11%	32.22%	14.44%	5.56%	39.26%	56.30%	63.33%	67.04%
Students Total Students	2009	398	83.42%	31.91%	11.56%	9.30%	42.46%	63.32%	70.10%	72.61%
Total Students	2010	460	80.87%	28.48%	14.57%	6.96%	42.39%	63.04%	66.74%	68.91%
Total Students	2011	463	80.35%	34.34%	18.14%	8.21%	42.76%	58.10%	66.09%	69.76%
Total Students	2012	466	77.47%	44.42%	20.39%	6.01%	20.82%	51.29%	62.23%	63.09%
Total Students	2013	511	77.30%	43.64%	13.11%	5.87%	27.98%	54.79%	61.64%	64.58%
Total Students	2014	450	71.78%	37.78%	18.67%	9.78%	34.67%	54.89%	62.44%	64.89%
Total Students	2015	417	75.30%	42.69%	17.27%	12.23%	33.09%	57.79%	65.47%	
Total Students	2016	497	79.88%	37.63%	15.49%		40.04%	61.37%		
Total Students	2017	576	81.60%	37.67%			43.75%			
Total Students	2018	631	79.08%							
Total Students	2019	650								
Female Female Female Female	2008 2009 2010 2011	183 261 299 308	81.97% 86.97% 83.95% 81.49%	29.51% 31.03% 27.09% 34.74%	10.38% 10.34% 15.05% 17.86%	4.37% 9.20% 6.02% 8.44%	43.72% 45.98% 46.15% 47.08%	61.75% 68.58% 67.22% 63.96%	65.57% 76.25% 71.24% 71.10%	68.85% 78.16% 73.24% 74.35%




RATES FC	`ANSFER	STUDENT	S
Continue	tinued	Continued to	Continued
^{2nd} Year	ι ^v ear	4th Year (%)	to 5 th Year
	(%)		(%)
		•	

Graduated	Graduated III Johns				
in 2 Years	3 Years or	in 4 Years	in 5 Years		
or less (%)	less (%)	or less (%)	or less (%)		




RATES FC	`ANSFER	STUDENT	S
Continue	tinued	Continued to	Continued
^{2nd} Year	ι ^v ear	4th Year (%)	to 5 th Year
	(%)		(%)
		•	

Graduated	Graduated III Johns				
in 2 Years	3 Years or	in 4 Years	in 5 Years		
or less (%)	less (%)	or less (%)	or less (%)		



RATES FC	`ANSFER	STUDENT	S
Continue	tinued	Continued to	Continued
^{2nd} Year	ι vear	4th Year (%)	to 5 th Year
	(%)		(%)
		•	

Graduated	Graduated III Johns				
in 2 Years	3 Years or	in 4 Years	in 5 Years		
or less (%)	less (%)	or less (%)	or less (%)		



RATES FC	`ANSFER	STUDENT	S
Continue	tinued	Continued to	Continued
^{2nd} Year	ι vear	4th Year (%)	to 5 th Year
	(%)		(%)
		•	

Graduated	Graduated III Johns				
in 2 Years	3 Years or	in 4 Years	in 5 Years		
or less (%)	less (%)	or less (%)	or less (%)		